Standard Number: 0123.23

Superseding: May 20, 2020 Effective Date: April 19, 2022

Page: 1 of 8

# **Three-Phase Multi-Gain Angle Pole Top Assemblies**

#### 1. Scope

This standard covers the information necessary to construct the pole top assemblies for three-phase angle poles with multiple gains supporting #4 AWG copper, 397.5, and 954 kcmil ACSR and hardware. Installation instructions to connect the primary conductor to the pole are included.

Criteria for pole top assemblies covered under this standard include the following:

<b>Grade of Construction</b>	B or C
Pole Class	1 or stronger
Pole Length	55 ft or 60 ft
Soil Condition	Average
Allowable Line Angle	1°–30°

For line angles less than the allowable line angle described above, refer to SCL 0123.21.

For line angles greater than the allowable line angle described above, refer to SCL 0123.25.

Composite, steel, laminated, and other non-wood poles are outside the scope of this standard.

### 2. Application

This standard provides direction to Seattle City Light (SCL) engineers, crews, and contractors for the installation of three-phase multi-gain angle pole top assemblies on 26 kV distribution poles.

#### 3. Requirements

#### 3.1 General

There are two configurations of three-phase multi-gain angle pole tops: parallel angle and perpendicular angle. The configurations are constructed differently and the crossarms are located at different elevations.

Use Table 3.1 to determine which configuration is applicable.

Standard Coordinator Curtis Lu

Standards Engineering Supervisor John Shipek

Division Director Tamara Jenkins

Cumara Jerkins

Jolshil

Superseding: May 20, 2020 Effective Date: April 19, 2022 Page: 2 of 8

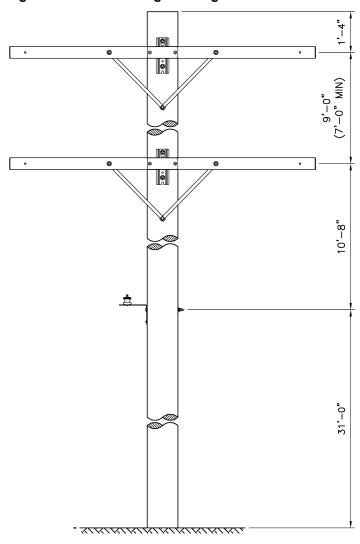
**Table 3.1. Lower Gain Configurations** 

Configuration	Angle Between Crossarms	Pole Length (ft)	Figure	
Parallel	0°-10°	60	3.1a	
Perpendicular	10°–90°	55	3.1b	

Two-phase angle poles shall be constructed as three-phase angle poles without the center phase.

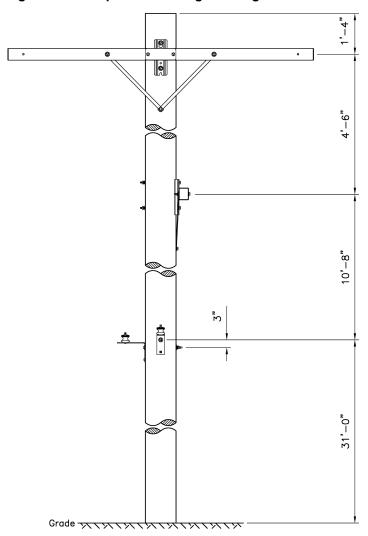
The center phase of the lower circuit shall be installed on the same side as the head pin which is the street side for an angle pole.

Figure 3.1a. Parallel Angle Configuration



Superseding: May 20, 2020 Effective Date: April 19, 2022 Page: 3 of 8

Figure 3.1b. Perpendicular Angle Configuration



Superseding: May 20, 2020 Effective Date: April 19, 2022 Page: 4 of 8

#### 3.2 Upper Circuit Requirements

The upper gain shall be constructed as shown in SCL 0123.03.

#### 3.3 Lower Circuit Requirements

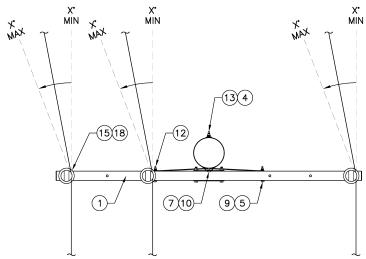
The lower gain shall be constructed as shown in Table 3.3.

Table 3.3. Lower Gain of Three-Phase Multi-Gain Angle Pole Top Assemblies

Conductor Size	Crossarm Type	Crossarm Number	Crossarm Brace	Grade of Construction	Allowable Line Angle (MIN-MAX)	Figure
#4 AWG	Universal	Single	Flat	С	7°–30°	3.3a, 3.3c
#4 AWG	Universal	Single	Flat	В	1°–30°	3.3a, 3.3c
397.5 kcmil	Feeder	Single	Flat	С	4°–18°	3.3a, 3.3d
397.5 kcmil	Feeder	Single	Flat	В	1°–14°	3.3a, 3.3d
397.5 kcmil	Feeder	Double	Flat	С	18°–30°	3.3b, 3.3d
397.5 kcmil	Feeder	Double	Flat	В	14°–28°	3.3b, 3.3d
954 kcmil	Feeder	Single	V-brace	С	3°–9°	3.3a, 3.3d
954 kcmil	Feeder	Single	V-brace	В	1°–7°	3.3a, 3.3d
954 kcmil	Feeder	Double	V-brace	С	9°–15°	3.3b, 3.3d
954 kcmil	Feeder	Double	V-brace	В	7°–14°	3.3b, 3.3d

The angles (X°) shown in the following figures are identified in Table 3.3.

Figure 3.3a. Allowable Line Angle Range for #4 AWG Copper, 397.5, and 954 kcmil ACSR Angle Lower Gain



Superseding: May 20, 2020 Effective Date: April 19, 2022 Page: 5 of 8

Figure 3.3b. Allowable Line Angle Range for 397.5 and 954 kcmil ACSR Angle Double Arm Lower Gain

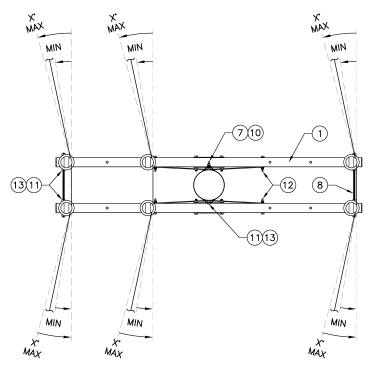
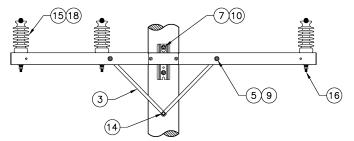
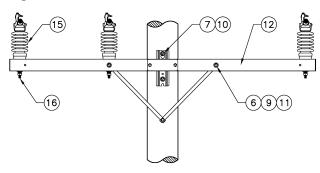


Figure 3.3c. #4 AWG Copper Lower Gain



Superseding: May 20, 2020 Effective Date: April 19, 2022 Page: 6 of 8

Figure 3.3d.397.5 kcmil and 954 kcmil ACSR Lower Gain



#### 4. Construction Notes

- The larger conductor should be installed as the top circuit.
- If poor soil is found in the field, contact the SCL Design Engineer.
- If there are avian and wildlife concerns, contact the SCL Design Engineer.
- If there are salt spray concerns, contact the SCL Design Engineer.

Standard Number: 0123.23

Seattle City Light CONSTRUCTION STANDARD

Three-Phase Multi-Gain Angle Pole Top Assemblies

# Superseding: May 20, 2020 Effective Date: April 19, 2022 Page: 7 of 8

## 5. Material List

Table 5. Materials for the Lower Gain of Three-Phase Multi-Gain Angle Pole Top Assemblies

Fig	Compatible Unit	ID	Quantity					
3.3c	Three-phase #4 AWG copper multi-gain angle pole	PLT#4-3ANG						
3.3d	Three-phase 397.5 kcmil ACSR multi-gain angle single arm pole	PLT397-ANG1						
3.3d	Three-phase 397.5 kcmil ACSR multi-gain angle double arm pole	PLT397-ANG2						
3.3d	Three-phase 954 kcmil ACSR multi-gain angle single arm pole	PLT954-ANG1						
3.3d	Three-phase 954 kcmil ACSR multi-gain angle double arm pole	PLT954-ANG2						
3.3c	Two-phase #4 AWG copper multi-gain angle pole	PLT#4-2ANG						
#	Material Description	ID	Ŭ V	V	<b>V</b>	Ŭ.	V	V
1	Crossarm, fiberglass, tangent	014643	1	2	1	2	1	1
3	Crossarm, brace, flat, 32"	563005	2	4	2	4	2	2
4	Washer, square, curved, 4" x 4"	584775	2	2	2	2	2	2
5	Bolt, machine, galvanized, 1/2" x 5"	780804	2	_	_	_	_	2
5	Bolt, machine, galvanized, 1/2" x 6"	780806	_	_	_	4	2	_
6	Bolt, machine, galvanized, 1/2" x 7"	780808	_	4	2	_	_	_
7	Bolt, machine, galvanized, 5/8" x 14"	780846	3	1	3	1	3	3
7	Bolt, machine, galvanized, 5/8" x 16"	780847	_	_	1	_	1	_
8	Bolt, double arming, galvanized, 5/8" x 22"	560522	_	4	_	4	_	_
9	Washer, round, flat, 1/2"	585025	2	4	2	2	2	2
10	Washer, round, flat, 5/8"	585030	1	3	4	1	1	1
11	Washer, square, flat, 2-1/4" x 2-1/4"	585135	3	11	6	11	3	3
12	Washer, spring lock, 1/2"	584257	2	4	2	4	2	2
13	Washer, spring lock, 5/8"	584261	2	12	2	12	2	2
14	Screw, lag, 1/2" x 4"	785261	1	2	1	2	1	1
15	Insulator, post top, 34.5 kV, tie top	014304	2	_	_	_	_	3
15	Insulator, post top, 34.5 kV, clamp top	014517	-	6	3	6	3	_
16	Stud long, 3/4" x 7-1/2"	696828	2	6	3	6	3	3
17	Bracket, LR	690404	1	1	1	1	1	1
18	Wire tie, insulator, #6 Cu solid, bare, soft	610210	6	_	_	_	_	9

Standard Number: 0123.23

Seattle City Light CONSTRUCTION STANDARD

Three-Phase Multi-Gain Angle Pole Top Assemblies

Superseding: May 20, 2020 Effective Date: April 19, 2022 Page: 8 of 8

#### 6. References

SCL Construction Standard 0123.03; "Three-Phase Angle Pole Top Assemblies"

**SCL Construction Standard 0123.21**; "Three-Phase Multi-Gain Tangent Pole Top Assemblies"

**SCL Construction Standard 0123.25**; "Three-Phase Multi-Gain Deadend Pole Top Assemblies"

#### 7. Sources

National Electrical Safety Code (NESC) C2–2012 Edition; Institute of Electrical and Electronics Engineers (IEEE) Inc., New York, NY, 2011

Hall, Alan; SCL Senior Electrical Engineer and subject matter expert for 0123.23

Lu, Curtis; SCL Standards Engineer and originator of 0123.23

SCL Construction Guideline D2-1 (canceled); "Standard Spacing of Arms"