Field Guide to Third-Party Attachments on Poles



Table of Contents

1.	Scope	2
2.	Application	
3.	Introduction	
4.	Images	
	4.1 Small Wireless Facilities (including power supply enclosures)	
	4.2 Strand-mount Antennas (all except Wi-Fi Hotspot)	
	4.3 Strand-mount Antennas, Wi-Fi hotspot	
	4.4 Macrocells	14
	4.5 AMI Repeaters (Routers), SCL and PSE	17
	4.6 AMR Microcell Controller with Yagi Antenna, PSE	19
	4.7 AMI Collectors	22
	4.8 CenturyLink (copper and fiber telephone cable)	23
	4.9 Cable Television (CATV)	
	4.10 Lighting	30
	4.11 Video Cameras	31
	4.12 Other (Unidentified, Obsolete, SDOT, and King County Metro Transit)	
7.	References	
8.	Sources	37

Standards Coordinator John Shipek

Jolshiel

Standards Supervisor John Shipek

olstin

Unit Director Andrew Strong

1. Scope

This work practice identifies a variety of third-party material and equipment that are directly attached, or strand-mounted, to power, streetlight, and communications poles commonly found in Seattle.

Explanations of the material and equipment are outside the scope of this practice.

Details of the communication and supply spaces are outside the scope of this practice. See SCL 0093.04; "Attachments on Wood Poles."

Electric power material and equipment, such as distribution-class transformers, is outside the scope of this practice. See SCL construction and material standards.

2. Application

This work practice is directed at any reader interested in identifying the material and equipment that is directly attached or strand-mounted to Seattle City Light power and streetlight poles.

Emphasis has been added to highlight devices that emit radio frequency (RF) radiation that may be hazardous to utility workers in close proximity of such devices.

This work practice can be used in conjunction with SCL 0095.04; "Working in the Vicinity of Wireless Communications Antennas," to help identify radio frequency (RF) emitting devices.

This work practice can be used to facilitate better coordination with third-party renter/operator organizations, such as communication companies, cable TV companies, neighboring electric utilities, and city and state entities, to name just a few. See SCL 0093.12; "Pole Attachments, Identification and Tagging," for the key to three-digit organization codes.

3. Introduction

This work practice was developed to increase awareness and the general understanding of the variety of material and equipment that is directly attached or strand-mounted to Seattle City Light power and streetlight poles.

For most devices attached to one of our poles, a reader should be able to match it to a figure in Section 4 and consequently learn what it is.

4. Images

The following subsections include representative photos of materials and equipment grouped according to type.

On the left-hand side of each page, save a few exceptions, will be a photo of the entire pole to provide context. On the right-hand side are close-up photos of the individual items with captions to identify each.

Antennas will be marked with a \star .

See SCL 0095.04 for how to safely work in the vicinity of wireless communications antennas.

Standard Number: **0093.07** Superseding: September 16, 2020 Effective Date: October 13, 2020 Page: 3 of 37

4.1 Small Wireless Facilities (SWFs) (including power supply enclosures)



Figure 4.1a. Pole view



Figure 4.1b. ★ SWF antenna



Figure 4.1c. Power supply enclosure and service disconnect switch

Standard Number: **0093.07** Superseding: September 16, 2020 Effective Date: October 13, 2020 Page: 4 of 37



Figure 4.1d. Pole view



Figure 4.1e. ★ SWF antenna



Figure 4.1f. Service disconnect switch enclosure for SWF, site still under construction

Standard Number: **0093.07** Superseding: September 16, 2020 Effective Date: October 13, 2020 Page: 5 of 37




Figure 4.1g. Pole view



Figure 4.1h. * SWF antenna



Figure 4.1i. Power supply enclosure and service disconnect switch

Standard Number: **0093.07** Superseding: September 16, 2020 Effective Date: October 13, 2020 Page: 6 of 37



Figure 4.1j. Pole view



Figure 4.1k. ★SWF antenna



Figure 4.1I. Power supply enclosure and service disconnect switch

Standard Number: **0093.07** Superseding: September 16, 2020 Effective Date: October 13, 2020 Page: 7 of 37



Figure 4.1m. Pole view



Figure 4.1n. **★** SWF antenna



Figure 4.1o. Power supply enclosure and service disconnect switch

Standard Number: **0093.07** Superseding: September 16, 2020 Effective Date: October 13, 2020 Page: 8 of 37



Figure 4.1p. Power supply enclosure, no SWF on pole, location of service disconnect switch, Crown Castle



Figure 4.1q. Power supply enclosure, no SWF on pole, location of service disconnect switch

Standard Number: **0093.07** Superseding: September 16, 2020 Effective Date: October 13, 2020 Page: 9 of 37



Figure 4.1r. Power supply enclosure and service disconnect switch



Figure 4.1s. Power supply enclosure and service disconnect switch

Standard Number: **0093.07** Superseding: September 16, 2020 Effective Date: October 13, 2020 Page: 10 of 37




Figure 4.1t. Pole View



Figure 4.1u. ★SWF below streetlight bracket arm, co-located, antenna



Figure 4.1v. SWF below streetlight bracket arm, co-located, enclosure

Standard Number: **0093.07** Superseding: September 16, 2020 Effective Date: October 13, 2020 Page: 11 of 37



Figure 4.1w. Pole view



Figure 4.1x.★SWF, 5G, antenna



Figure 4.1y. SWF, 5G, service disconnect

Standard Number: **0093.07** Superseding: September 16, 2020 Effective Date: October 13, 2020 Page: 12 of 37

4.2 Strand Mount Antennas (all except Wi-Fi Hotspot



Figure 4.2a. Pole view



Figure 4.2b. * Strand-mount antenna, Crown Castle

Standard Number: **0093.07** Superseding: September 16, 2020 Effective Date: October 13, 2020 Page: 13 of 37

4.3 Strand-Mount Antennas, Wi-Fi Hotspot



Figure 4.3a. Strand-mount antenna, Wi-Fi hotspot (at right)



Figure 4.3b. ★ Strand-mount antenna, Wi-Fi hotspot, Comcast



Figure 4.3c. ★ Strand-mount antenna, Wi-Fi hotspot, Comcast, alternate view

Standard Number: **0093.07** Superseding: September 16, 2020 Effective Date: October 13, 2020 Page: 14 of 37

4.4 Macrocells





Figure 4.4b. ★Macrocell antenna on non-SCL monopole

Figure 4.4a. Pole view

Standard Number: **0093.07** Superseding: September 16, 2020 Effective Date: October 13, 2020 Page: 15 of 37



Figure 4.4c. Pole view



Figure 4.4d. **★** Macrocell antenna, T-Mobile



Figure 4.4e. Communications facility supporting macrocell

Standard Number: **0093.07** Superseding: September 16, 2020 Effective Date: October 13, 2020 Page: 16 of 37



Figure 4.4f. Pole view



Figure 4.4g. **★** Macrocell antenna



Figure 4.4h. Amplifiers



Figure 4.4i. Communications facility supporting macrocell

Standard Number: **0093.07** Superseding: September 16, 2020 Effective Date: October 13, 2020 Page: 17 of 37

4.5 AMI Repeaters



Figure 4.5a. Pole view

Figure 4.5c. **★** Metricom device (obsolete)

Standard Number: **0093.07** Superseding: September 16, 2020 Effective Date: October 13, 2020 Page: 18 of 37




Figure 4.5d. Pole view



Figure 4.5e. * AMI repeater (router), PSE

4.6 AMR





Figure 4.6b. ★ AMR repeater (router), PSE

Figure 4.6a. Pole view

Standard Number: **0093.07** Superseding: September 16, 2020 Effective Date: October 13, 2020 Page: 19 of 37

Standard Number: **0093.07** Superseding: September 16, 2020 Effective Date: October 13, 2020 Page: 20 of 37








Figure 4.6d. ★ AMR microcell controller with Yagi antenna, PSE

Standard Number: **0093.07** Superseding: September 16, 2020 Effective Date: October 13, 2020 Page: 21 of 37





Figure 4.6f. ★AMR microcell controller with Yagi antenna, PSE

Figure 4.6e. Pole view

4.7 AMI Collectors



Figure 4.7a. Pole view

Figure 4.7b. ★ AMI collector antenna, SCL



Figure 4.7c. Communications enclosure for AMI collector

Standard Number: **0093.07** Superseding: September 16, 2020 Effective Date: October 13, 2020 Page: 22 of 37

Standard Number: **0093.07** Superseding: September 16, 2020 Effective Date: October 13, 2020 Page: 23 of 37

4.8 CenturyLink (copper and fiber telephone cable)



Figure 4.8a. Pole view



Figure 4.8b. Serving terminal (silver box) and splice case (center right) for telephone copper aerial cable



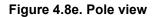
Figure 4.8c. Serving terminal (silver box) and splice case (center right) for telephone copper aerial cable



Figure 4.8d. Serving terminal for telephone copper aerial cable, alternate style

Standard Number: **0093.07** Superseding: September 16, 2020 Effective Date: October 13, 2020 Page: 24 of 37








Figure 4.8f. Fiber optic cable storage bracket (a.k.a. slack halo or snowshoe)

Standard Number: **0093.07** Superseding: September 16, 2020 Effective Date: October 13, 2020 Page: 25 of 37



Figure 4.8g. Pole view



Figure 4.8h. Fiber optic cable splice



Figure 4.8i. Serving terminal for telephone copper aerial cable

Standard Number: **0093.07** Superseding: September 16, 2020 Effective Date: October 13, 2020 Page: 26 of 37



Figure 4.8j. Pole View



Figure 4.8k. Fiber optic cable slack loop (aka Figure 8 storage) waiting to be put in halo



Figure 4.8I. Fiber Optic Cable Splice

Standard Number: **0093.07** Superseding: September 16, 2020 Effective Date: October 13, 2020 Page: 27 of 37

4.9 Cable Television (CATV)





Figure 4.9b. CATV line amplifier, with coupler, WaveCom

Figure 4.9a. Pole view

Standard Number: **0093.07** Superseding: September 16, 2020 Effective Date: October 13, 2020 Page: 28 of 37





Figure 4.9d. Node amplifier, Comcast

Figure 4.9c. Pole view

Standard Number: **0093.07** Superseding: September 16, 2020 Effective Date: October 13, 2020 Page: 29 of 37



Figure 4.9e. Pole view



Figure 4.9f. CATV cable coupler (non-active), Comcast




Figure 4.9g. CATV line amplifier with coupler, WaveCom

Standard Number: **0093.07** Superseding: September 16, 2020 Effective Date: October 13, 2020 Page: 30 of 37

4.10 Lighting



Figure 4.10a. Pole view



Figure 4.10b. Cluster-mount, high-pressure sodium (HPS) floodlights



Figure 4.10c. Cluster-mount, LED floodlights; see SCL 1713.12

Standard Number: **0093.07** Superseding: September 16, 2020 Effective Date: October 13, 2020 Page: 31 of 37

4.11 Video Cameras




Figure 4.11a. Pole view



Figure 4.11b. Video camera



Figure 4.11c. Video camera



Figure 4.11d. Video camera

Standard Number: **0093.07** Superseding: September 16, 2020 Effective Date: October 13, 2020 Page: 32 of 37

4.12 Other





Figure 4.12b. SDOT device (Intelligent Traffic System (ITS) relay)

Figure 4.12a. Pole view

Seattle City Light **WORK PRACTICE** Field Guide to Third-Party Attachments on Poles

Standard Number: **0093.07** Superseding: September 16, 2020 Effective Date: October 13, 2020 Page: 33 of 37



Figure 4.12c.



Figure 4.12d. Unknown device located at 3rd Ave. and Madison St.



Figure 4.12e. Traffic signal pre-emption sensor

Standard Number: **0093.07** Superseding: September 16, 2020 Effective Date: October 13, 2020 Page: 34 of 37





Figure 4.12g. Spare low-voltage fuse storage container (obsolete), SCL

Figure 4.12f. Pole view

Standard Number: **0093.07** Superseding: September 16, 2020 Effective Date: October 13, 2020 Page: 35 of 37



Figure 4.12h. Pole view



Figure 4.12i. ★Yagi antenna for King County Metro Transit



Figure 4.12j. Communications enclosure for King County Metro Transit Yagi antenna

Standard Number: **0093.07** Superseding: September 16, 2020 Effective Date: October 13, 2020 Page: 36 of 37



Figure 4.12k. Bird




Figure 4.12I. Bird

5. References

SCL Construction Standard 0095.04; "Working in the Vicinity of Wireless Communications Antennas"

SCL Construction Standard 0093.12; "Pole Attachments, Identification and Tagging"

SCL Construction Standard 1713.12; "Floodlight Installation, Single and Cluster-Mount on Wood Poles"

6. Sources

Neuansourinh, Ponet; SCL Standards Engineer and subject matter expert for 0093.07

Shipek, John; SCL Standards Supervisor, originator, and subject matter expert for 0093.07