Brackets, Terminator and Arrester Mounting



1. Scope

This standard covers the requirements for terminator and arrester mounting brackets.

This standard applies to the following Seattle City Light (SCL) stock numbers:

Stock No.	Description
686830	Single-phase Termination Bracket
686835	Three-phase Termination Bracket
013658	Mounting Strap

2. Application

A terminator and arrester mounting bracket is used to mount terminators and surge arresters on terminal poles. The mounting straps allow for both a terminator and surge arrestor to be mounted in parallel where the arrestor can protect the terminator and cable.

3. Requirements

Brackets shall be manufactured from steel and hot-dip galvanized.

Brackets shall provide hardware as described and shown sections 3.1 and 3.2.

Standards Coordinator Curtis Lu



Standards Supervisor John Shipek

)olshi

Unit Director Andrew Strong

3.1 Single Phase Brackets


Single phase brackets (Stock No. 686830) shall have dimensions as follows:

- Bracket length (A): 12-3/8 inches
- Strap width (B): 6 inches
- Between mounting holes (C): 15-3/16 inches

See Figure 3.1.

Single-phase brackets shall include three (3) 1/2-inch by 2-inch captive carriage bolts with external tooth washers, split lock washers, and hex nuts.

Figure 3.1. Single-Phase Bracket Dimensions



3.2 Three Phase Brackets

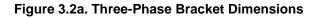
Three-phase brackets (Stock No. 686835) shall have dimensions as shown in Figure 3.2a and include nine (9) 1/2-inch by 2-inch captive carriage bolts with external tooth washers, split lock washers and hex nuts.

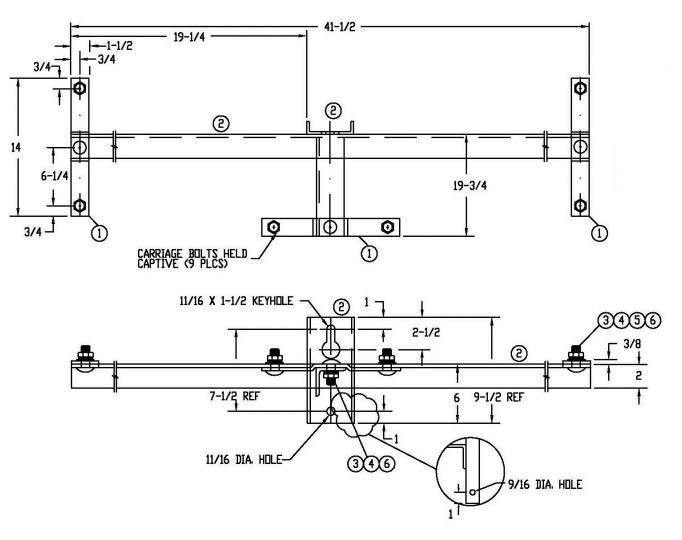
Replacement mounting straps for three-phase brackets shall be manufactured with hot rolled steel and hot-dip galvanized. The straps shall include two (2) 1/2-inch by 2-inch captive carriage bolts with external tooth washers, split lock washers and hex nuts.

Straps shall have dimensions as follows:

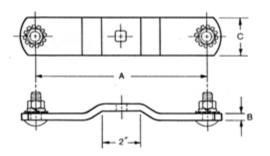
- Between attachment holes (A): 12 inches
- Strap thickness (B): 3/8 inch
- Strap width (C): 2 inches

See Figure 3.2b.









4. Packaging

Brackets shall be pre-assembled and packaged to prevent damage during shipping, handling, and storage.

Individual packages shall be legibly marked with:

- Manufacturer name
- Manufacturer part number
- Product description
- SCL stock number

Shipping containers shall be legibly marked with:

SCL purchase order number

5. Issuance

Stock Unit: EA

6. Approved Manufacturers

Stock No.	Description	Manufacturer	Catalog No.
686830	Single-phase Termination Bracket	Aluma-Form	1HCA
686835	Three-phase Termination Bracket	MacLean Power Systems	D-27211-GA
013658	Mounting Strap	Line Hardware	MS-12B

7. Sources

SCL Stock Catalog page 70-45; June 30, 2017

Lu, Curtis; SCL Standards Engineer and originator of 6861.50

www.macleanpower.com

www.alumaform.com

www.linehardware.com