Superseding: August 8, 2024 Effective Date: January 7, 2025

Page: 1 of 9

Fuses, 15.5 kV, Full-Range, Current-Limiting, Molded



1. Scope

This standard covers the requirements for 15.5 kV, full-range, molded, current-limiting fuses (MCLFs) and accessories.

Molded current-limiting fuses are also known as modular or encapsulated fuses.

This standard applies to the following Seattle City Light (SCL) stock numbers:

Stock No.	Description
015058	Fuse, 25 A
015059	Fuse, 40 A
015060	Fuse, 65 A
015061	Wall mounting bracket assembly for Eaton fuses
015062	Tilt mounting bracket assembly for Eaton fuses

The fuse mounts for the ABB 15.5 kV fuses are the same as the ones shown in SCL 6839.45 for the 17.5 kV fuses (Stock Nos. 012279 and 012280).

2. Application

MCLFs are designed with a fuse element that has both low and high fault current interrupting capability. The low current section clears faults in less than one half cycle. The high current section limits the system available fault current to prevent disruptive failures by limiting let-through current and energy released into the faulted equipment.

15.5 kV MCLFs are designed to operate in a solidly grounded, wye-connected, 27 kV looped radial electrical distribution system. In rare cases where transformers or loads are delta-connected, the 17.2 kV MCL fuses specified in SCL 6839.45 shall be used. FCLs are dead-front, fully submersible, and designed to be used in underground and in-building vaults.

Use with loadbreak bushing inserts, Stock No. 686449.

For fuse time-current characteristics curves, see appendices A through D.

Standard Coordinator

Standards Engineering Supervisor
Brett Hanson

Division Director Bob Risch

Mum L Shekl Mut Himson

Rforif

Seattle City Light

MATERIAL STANDARD

Fuses, 15.5 kV, Full-Range, Current-Limiting, Molded

Standard Number: **6839.55**Superseding: August 8, 2024

Effective Date: January 7, 2025 Page: 2 of 9

3. Industry Standards

Fuses and accessories shall meet the applicable requirements of the latest revision of the following industry standards:

IEEE C37.40; IEEE Standard Service Conditions and Definitions for External Fuses for Shunt Capacitors; Supplement to IEEE Std C37.40-1993

IEEE C37.41; IEEE Standard Design Tests for High-Voltage (>1000V) Fuses

IEEE C37.47; IEEE Standard Specification for High-Voltage (>1000V) Distribution Class Current-Limiting Type Fuses and Fuse Disconnecting Switches

IEEE 386; IEEE Standard for Separable Insulated Connector Systems for Power Distribution Systems Above 600 V

IEEE C37.42; IEEE Standard Specification for High-Voltage (>1000V) Fuses and Accessories

IEEE 592; IEEE Standard for Exposed Semiconducting Shields on High Voltage Cable Joints and Separable Connectors

4. Requirements

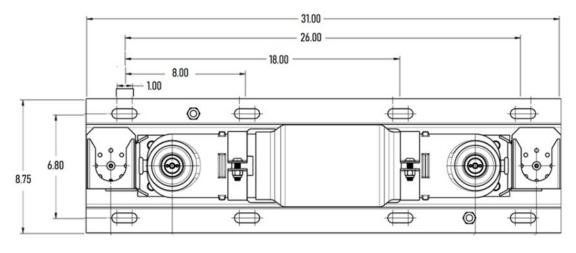
MCLFs are encapsulated in rubber with a standard 200 A separable connector interface for connection between cable or between a cable and apparatus bushings.

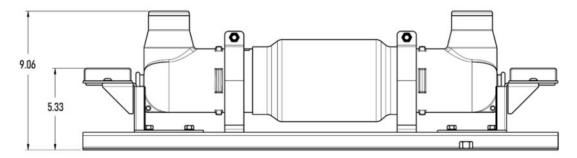
Fuses shall meet the following requirements:

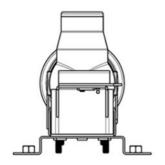
Class per IEEE C37.42	A	
Terminals	200 A deepwell on both ends	
Fuse type	Non-expulsion, submersible	
Rated maximum voltage, kV	15.5	
One minute withstand voltage, kV	40	
Rated lightning impulse withstand voltage (BIL), kV	125	
Rated current, A (rms)	25, 40, 65	
Rated minimum interrupting current, kA (rms), symmetrical	50	
Fuse tube material	Reinforced fiberglass or equivalent	
Mold material	EDPM rubber or equivalent	

Seattle City Light MATERIAL STANDARD Fuses, 15.5 kV, Full-Range, Current-Limiting, Molded Superseding: August 8, 2024 Effective Date: January 7, 2025 Page: 3 of 9

Figure 4a. Eaton Wall Mounting Fuse Assembly and Dimensions (in)







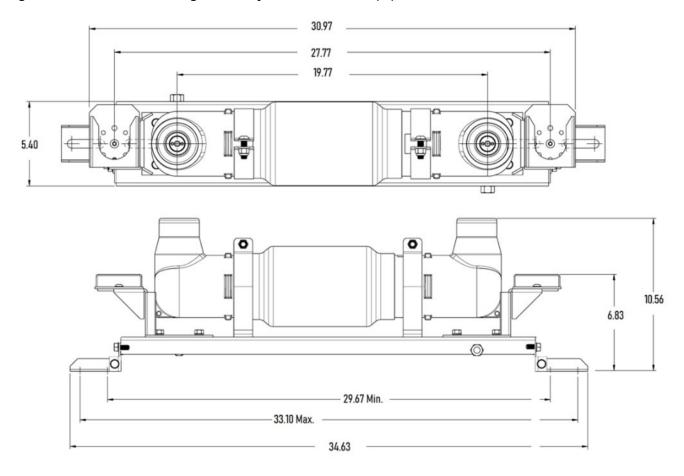
Seattle City Light

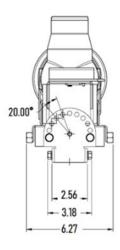
MATERIAL STANDARD

Fuses, 15.5 kV, Full-Range, Current-Limiting, Molded

Superseding: August 8, 2024 Effective Date: January 7, 2025 Page: 4 of 9

Figure 4b. Eaton Tilt Mounting Assembly and Dimensions (in)





5. Testing

Data that establishes compliance with the requirements of the standards listed in Section 3 and this standard shall be provided upon request.

Seattle City Light MATERIAL STANDARD

Fuses, 15.5 kV, Full-Range, Current-Limiting, Molded

Standard Number: OOJJ.JJ Superseding: August 8, 2024 Effective Date: January 7, 2025 Page: 5 of 9

6. Marking

Fuse units shall be marked according to the requirements of IEEE C37.42, Section 10.2, which includes:

- Manufacturer name or symbol
- Manufacturer type or identification
- Rated current
- Rated maximum voltage
- Rated maximum interrupting current
- Identifying date code (month and year)

7. Packaging

Fuse units shall be individually packaged in heavy duty, clear plastic bags or cardboard boxes, as appropriate for their size and weight, to prevent damage and/or contamination during shipping, handling, and storage.

Each standard package and shipping container shall be legibly marked with the following information:

- Manufacturer identification
- Product description
- Seattle City Light stock number
- Quantity

8. Issuance

Stock Unit: EA

9. Approved Manufacturers

Stock No.	Description	ABB / Elastimold/ Thomas & Betts	Eaton/Cooper Power Systems
015058	Fuse, 25 A	M25CLF025-22	155F025EMF0202
015059	Fuse, 40 A	M25CLF040-22	155F040EMF0202
015060	Fuse, 65 A	M25CLF065-22	155F065EMF0202
015061	Wall mounting bracket assembly	Use Stock No. 012279	HBQRS1
015062	Tilt mounting bracket assembly	Use Stock No. 012280	CBQRS3F1

10. References

SCL Material Standard 6839.45; Fuses, 17.2 kV, Full-Range, Current-Limiting, Molded

11. Sources

Cooper Power Series, Fusing Equipment Catalog Data CA132025EN, Edison Modular Fuse, Vault Application Products, April 2015

Thomas & Betts Catalog, Elastimold Molded Current-Limiting Fuses (MCLF)

SCL Material Standard 6839.45; "Fuses, 17.2 kV, Full-Range, Current-Limiting, Molded"

SCL Material Standard 6840.10; "Fuses, 15.5 kV, Full-Range, Current-Limiting, Type X, Hinge-Mounted"

Shetab, Muneer; Standards Engineer, subject matter expert, and originator of 6839.55.

Seattle City Light


MATERIAL STANDARD

Fuses, 15.5 kV, Full-Range, Current-Limiting, Molded

Superseding: August 8, 2024 Effective Date: January 7, 2025

Page: 6 of 9

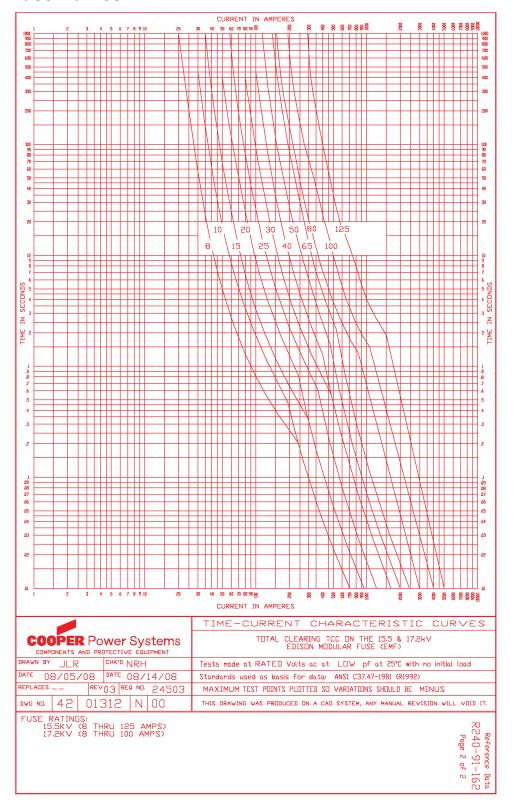
Appendix A. Eaton (Cooper Power Systems) Minimum Melting Time-Current Fuse Curves



Superseding: August 8, 2024 Effective Date: January 7, 2025

Page: 7 of 9

Appendix B. Eaton (Cooper Power Systems) Total Clearing Time-Current Fuse Curves



Superseding: August 8, 2024 Effective Date: January 7, 2025

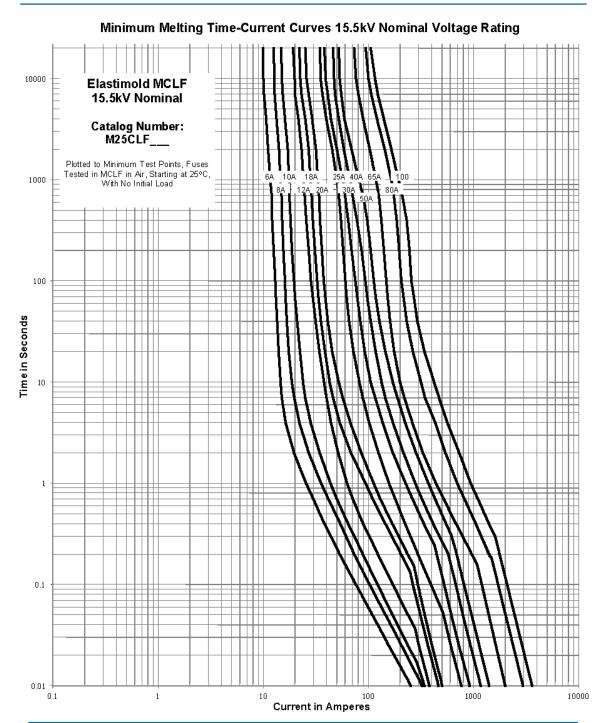
Page: 8 of 9

Appendix C. ABB (Hi-Tech) Minimum Melting Time-Current Fuse Curves



ELASTIMOLD® MCLF
Molded Full-Range Current-Limiting Fuses

Publication #FC-029b Date: 8-04



Superseding: August 8, 2024 Effective Date: January 7, 2025

Page: 9 of 9

Appendix D. ABB (Hi-Tech) Total Clearing Time-Current Fuse Curves



ELASTIMOLD® MCLF Molded Full-Range Current-Limiting Fuses

Publication #FC-076b Date: 8-04

